



External Composite Doors

Best in class superior in durability & performance

Dose It Look like Real Oak?

Thanks to our ability of innovation and R&D.

How Linclastn Door

Are Best In Class, Superior In durability & Performance?



20 Years Experience



Quality First

No best, but always do better. This is the core concept of quality that Linclastn Doors stands for.

Polyurethane foam core

Environmentally Friendly CFC Free Polyurethane Injection Foam Core provides outstanding insulation for sound and thermal.

GRP door skins

High Impact Compression Molded Skins with Wood Grain or Smooth Surfaces.

Full length composite stiles

Our full-length composite stiles protect the door from external moisture to prevent warping or rotting.

Decorative glass

Triple glazed and laminated as standard 24mm glass units for extra security and peace of mind.

WEATHER RESISTANT

GRP front doors are incredibly strong and durable. Resisting warping, dents and rot, these doors will not absorb moisture to provide long-lasting beauty and performance.



LOW MAINTENANCE

Our GRP doors may well perform in extreme weather, ensuring that upkeep is easy and minimal while performance is absolutely dependable.



Traditional GRP Door Range



Classic and Timeless.

















Best in class superior in durability & performance

Cottage GRP Door Range



Cottage















Best in class superior in durability & performance

Contemporary GRP Door Range



Contemporary

Modern and Chic.



Model: WG-F (Oak Grain)

Standard door: 762x2013mm / 838x2013mm / 914x2013mm

* See page 7 for more model details.


















Best in class superior in durability & performance


Door Options GRP Door Range


Traditional Door Options

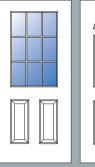
Standard door:














6 Panel

Classical

Half Glazed Center with 8×36 Glass


2 Panel ½ Lite

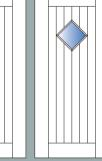
2 Panel

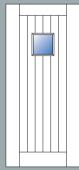
Sunburst

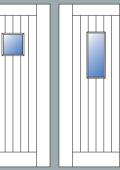
Cottage Door Options

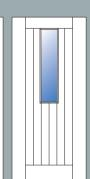
Standard door:

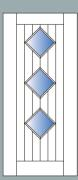


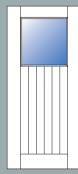












Cottage

Top Centered diamond with 11×11 Glass

Square Lite 11×11 Glass

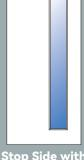
8×22 Glass

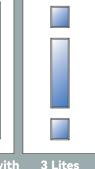
Top Lite 3 Lites Centered Top Lite Center with diamond with Square with 8×36 Glass 11×11 Glass 22×22 Glass

Contemporary Door Options

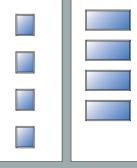
Standard door:



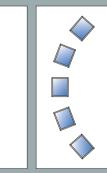












Flush

Stop Side with 7×64 Glass

Center with 11×11& 8×36

4 Lites 11×11 Glass

4 Equal Lites with 24×12 Glass

Center with 8×48 Glass

Rectangle left with 6×8 Glass

Introduction and Display.

GRP Door Range

Door Options







Contemporary Range

A truly clean and minimalist design with sleek and modern crafts.

Linclastn contemporary GRP doors make us feel warm and delicate...

Traditional Range

Traditional style GRP doors featured with conventional OAK woodgrain finish, but performance is indeed times of wooden

It's really a perfect combination of tradition and modernity.



Cottage Range

Cottage style GRP doors are designed with six-panel and classic rich OAK grain texture,presenting us historical door style,

as well as updated interpretations of the historic designs.